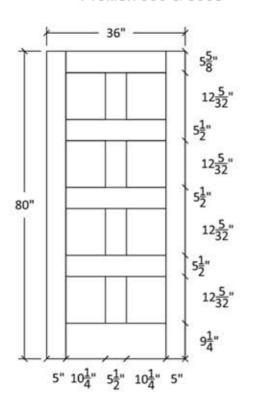
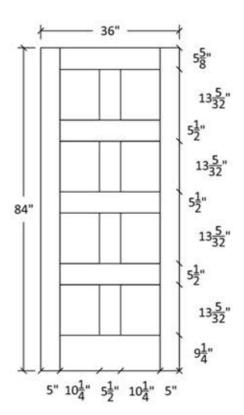


## FR-89

Shaker Flat Panel Profile:7309 & 5503





#### Profile:7309



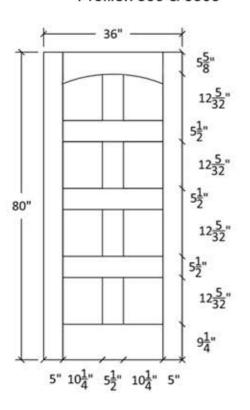
#### Profile:5503

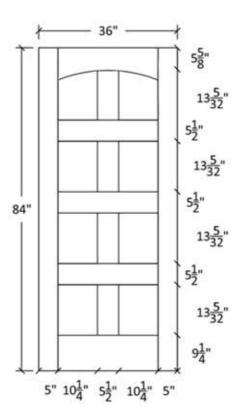




## FR-89-A

Shaker Flat Panel Profile:7309 & 5503






#### Profile:7309



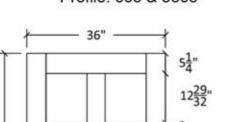
#### Profile:5503

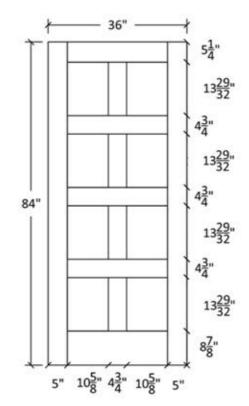


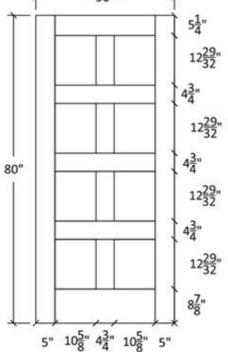


## FR-89

#### Flat and Raised Wide Panel Profile: 605 & 5505







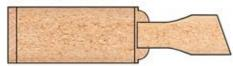
#### Profile:605



#### Profile:5505



#### Profile:605

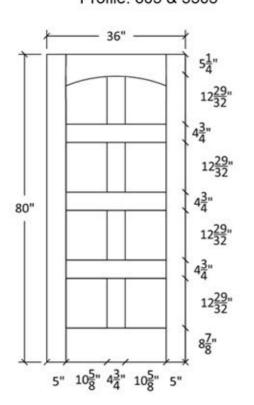


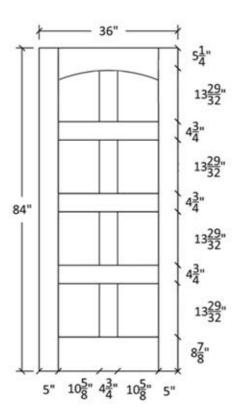
Seneca, KS



## FR-89-A

Flat and Raised Wide Panel Profile: 605 & 5505





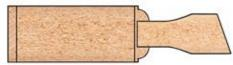




Profile:5505



Profile:605

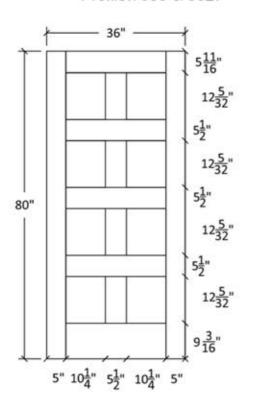


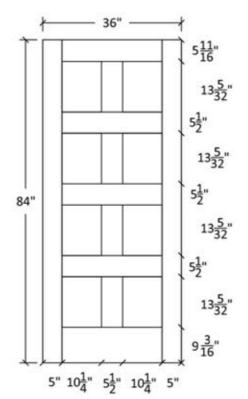
Seneca, KS



## FR-89

# Flat and Raised Wide Panel Profile:7935 & 0027





Profile:7935



Profile:0027



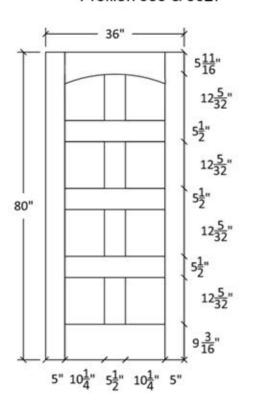
#### Profile:7935

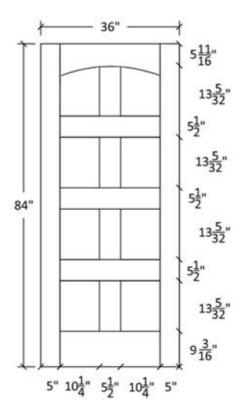




## FR-89-A

Flat and Raised Wide Panel Profile:7935 & 0027





Profile:7935



Profile:0027

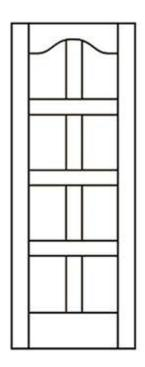


Profile:7935





### FR-89-C Flat and Raised Panel



#### Note:

Cathedrals are drawn as a representation only. Our actual cathedrals are made from templates, leaving no method for actual scaled drawings.

