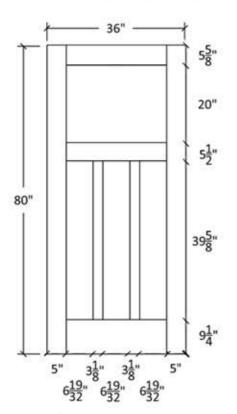
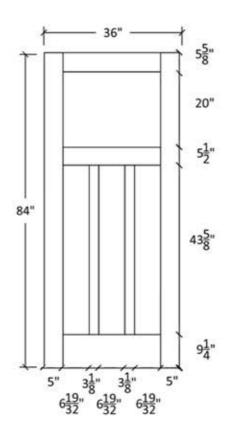


FR-47

Shaker Flat Panel Profile:7309 & 5503





Profile:7309

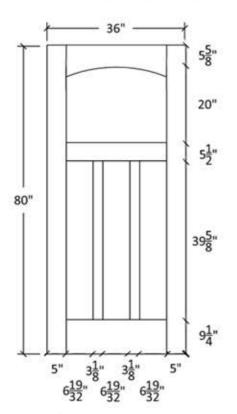


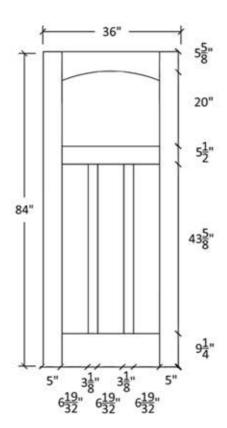




FR-47-A

Shaker Flat Panel Profile:7309 & 5503





Profile:7309

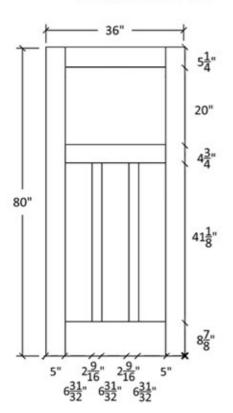


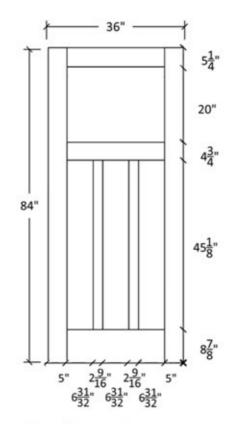




FR-47

Flat and Raised Wide Panel Profile: 605 & 5505



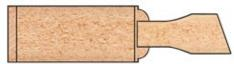










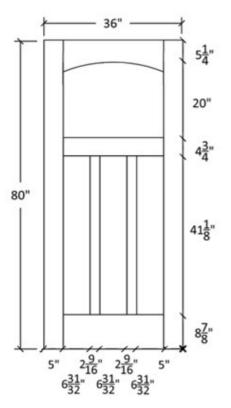


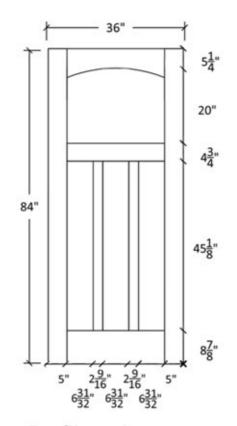


FR-47-A

Flat and Raised Wide Panel

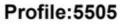
Profile: 605 & 5505



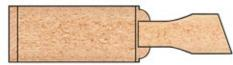








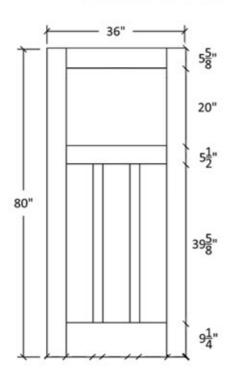


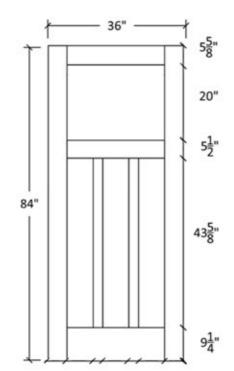




FR-47

Flat and Raised Wide Panel Profile:7935 & 0027





Profile:7935



Profile:0027

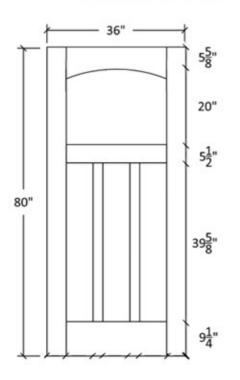


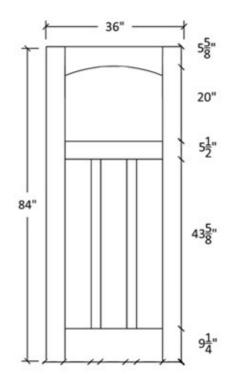




FR-47-A

Flat and Raised Wide Panel Profile:7935 & 0027





Profile:7935



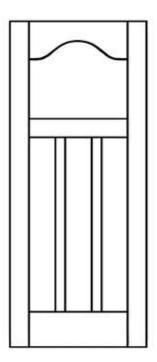








FR-47-C Flat and Raised Panel



Note:

Cathedrals are drawn as a representation only. Our actual cathedrals are made from templates, leaving no method for actual scaled drawings.

